

TRIAC & MICROCONTROLLERS: THE EASY CONNECTION

Ph. RABIER

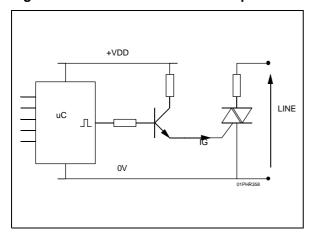
The aim of this note is to show how to connect an SGS-THOMSON triac and an SGS-THOMSON microcontroller.

I - CONVENTIONAL SOLUTION

For many years the triac has been used to switch load on the AC mains and thanks to the low cost of microcontrollers (μ C) this solution is widely used in the appliance market.

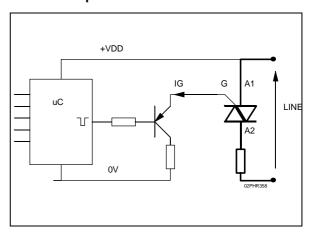
All the system use a buffer transistor between the output port of the microcontroller and the triac as shown in the figure 1.

Figure 1: Drive in the 1st and 4th quadrants.



Because of the low sensivity of the triac in the 4th quadrant this type of drive is often unpractical, and is replaced by the topology of the figure 2:

Figure 2 : Conventional drive in the 2nd and 3rd quadrants.



To save cost, manufacturers want to use fewer and fewer components and of course want to remove the buffer transistor, but a problem arises.

Due to the low output current of the microcontroller, the triac had to be very sensitive and consequently was not able to withstand for example the static dv/dt, and the commutation.

II - NEW SGS-THOMSON SOLUTION

Two parameters have been improved:

- The sensitivity of the triacs.
- The output capability of the microcontrollers in terms of sunk current.

A microcontroller is now able to drive one standard triac or several sensitive triacs, without buffer transistors (see figure 3).

AN442/0592 1/3

Figure 3: An easy connection!

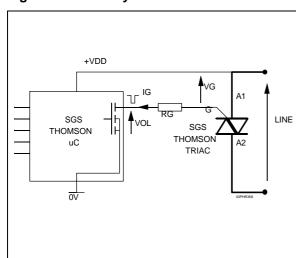


Figure 4 shows the output capability of a range of controllers and the sensitivity of the triacs.

EXAMPLE:

For +5V supply voltage and a LOGIC LEVEL triac with $I_{GT} = 10$ mA, we have :

$$R_G = \frac{V_{DD} - V_G - V_{OL}}{I_G}$$

Where: V_{DD} supply voltagage

Vol output low voltage of the

microcontroller

V_G gate - anode 1 voltage at I_G

With: $V_{DD} = +5 \text{ V}$

 $V_{OL} = 1.3 V$ $V_{G} = 1.5 V$ $I_{G} = 20 \text{ mA}$

Therefore: R_G = 110 Ohms

Figure 4: Triac and microcontroller characteristics.

MICROCONTROLLERS & OUTPUT CAPABILITIES	TRIAC	SENSITIVITY	GATE PARAMETERS	CONNECTION
ST621x SERIES ST622x SERIES	T & TW SERIES Tx05 SERIES	IGT=5mA	VG =1.5V AT IG = 10mA	1 PORT/TRIAC
IOL=20mA AT VOL=1.3V IVSS=100mA	S & SW SERIES Tx10 SERIES	IGT=10mA	VG =1.5V AT IG=20mA	1 PORT/TRIAC
	C SERIES	IGT=25mA	VG =1.5V AT IG =50mA	2 PORTS IN PARALLEL/TRIAC
	CW SERIES	IGT=35mA	VG = 2V AT IG =70mA	3 PORTS IN PARALLEL/TRIAC
	B & BW SERIES	IGT=50mA	VG = 2V AT IG= 100mA	4 PORTS IN PARALLEL/TRIAC

To take into account of the dispersion on R_{G} , V_{DD} and on the temperature variation, we generaly choose about:

 $I_G = 2 . I_{GT}$ (I_{GT} =Specified gate trigger current) tp > 20 μ s

Where tp is the pulse duration of gate current.

III - CONCLUSION

Use SGS-THOMSON sensitive triacs driven by an SGS-THOMSON microcontrollers and remove the buffer transistors.

This can be achieved thanks to the high current capability of our microcontrollers which are compatible with our new sensitive triacs (T410, T, TW, S, SW series).

Furthemore a non sensitive triac can be driven by several output ports in parallel.

Information furnished is believed to be accurate and reliable. However, SGS-THOMSON Microelectronics assumes no responsability for the consequences of use of such information nor for any infringement of patents or other rights of third parties which may result from its use. No license is granted by implication or otherwise under any patent or patent rights of SGS-THOMSON Microelectronics. Specifications mentioned in this publication are subject to change without notice. This publication supersedes and replaces all information previously supplied.

previously supplied.

SGS-THOMSON Microelectronics products are not authorized for use as critical components in life support devices or systems without express written approval of SGS-THOMSON Microelectronics.

© 1995 SGS-THOMSON Microelectronics - Printed in Italy - All rights reserved.

SGS-THOMSON Microelectronics GROUP OF COMPANIES

Australia - Brazil - France - Germany - Hong Kong - Italy - Japan - Korea - Malaysia - Malta - Morocco - The Netherlands Singapore - Spain - Sweden - Switzerland - Taiwan - Thailand - United Kingdom - U.S.A.

